

## Anti-NEDD4L/Nedd4-2 Antibody (R2L61)

## **Summary**

Catalog No. RHK09101

Clone ID R2L61

Host species Rabbit

**Tested applications** IP: 1:20-1:50, WB: 1:1000-1:5000

Species reactivity Human, Mouse, Rat

Form Liquid

Storage buffer 0.01M PBS, pH 7.4, 0.05% BSA, 50% Glycerol, 0.05% Sodium azide.

Concentration 1 mg/ml

Purity >95% by SDS-PAGE.

**Clonality** Monoclonal

**Isotype** IqG

**Applications** IP, WB

Target NEDD4L, E3 ubiquitin-protein ligase NEDD4-like, NEDD4.2, NEDL3,

Nedd4-2, HECT-type E3 ubiquitin transferase NED4L, KIAA0439

**Purification** Protein A/G purified from cell culture supernatant.

Endotoxin level Please contact with the lab for this information.

Accession Q96PU5

Use a manual defrost freezer and avoid repeated freeze thaw cycles. Store

Stability and Storage at 4 °C for frequent use. Store at -20 °C for twelve months from the date

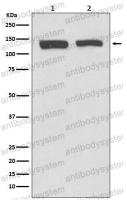
of receipt.



Note

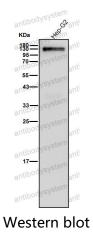
For research use only.

## Data Image



Western blot

Western blot analysis of NEDD4-2 expression in (1) K562 cell lysate; (2) HeLa cell lysate.




All lanes use the Antibody at 1:5K dilution for 1 hour at room temperature.





## Recombinant Proteins & Antibodies



Western blot

All lanes use the Antibody at 1:5K dilution for 1 hour at room temperature.