

Anti-IRF4 Antibody (R2G21)

Summary

Catalog No. RHH06203

Clone ID R2G21

Host species Rabbit

Tested applications IHC: 1:100-1:200, IP: 1:20-1:50, WB: 1:1000-1:2000

Species reactivity Human

Form Liquid

Storage buffer 0.01M PBS, pH 7.4, 0.05% BSA, 50% Glycerol, 0.05% Sodium azide.

Concentration 1 mg/ml

Purity >95% by SDS-PAGE.

Clonality Monoclonal

Isotype IgG

Applications IHC, IP, WB

IRF-4, NF-EM5, MUM1, LSIRF, IRF4, Multiple myeloma oncogene 1,

Target Interferon regulatory factor 4, Lymphocyte-specific interferon regulatory

factor

Purification Protein A/G purified from cell culture supernatant.

Endotoxin level Please contact with the lab for this information.

Accession Q15306



Recombinant Proteins & Antibodies

Use a manual defrost freezer and avoid repeated freeze thaw cycles. Store

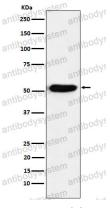
at 4 °C for frequent use. Store at -20 °C for twelve months from the date

of receipt.

Note For research use only.

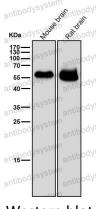
Data Image

Stability and Storage



Western blot

Western blot analysis of IRF4 expression in Ramos cell lysate.




Western blot

All lanes use the Antibody at 1:2K dilution for 1 hour at room temperature.

order@antibodysystem.com

Recombinant Proteins & Antibodies



All lanes use the Antibody at 1:2K dilution for 1 hour at room temperature.