

## Anti-G3BP1 Antibody (R2E17)

## **Summary**

Catalog No. RHG47002

Clone ID R2E17

Host species Rabbit

Tested applications FCM: 1:20-1:100, IF: 1:50-1:200, IHC: 1:100-1:200, IP: 1:20-1:50, WB: 1:1000-

1:2000

Species reactivity Human, Mouse, Rat

Form Liquid

Storage buffer 0.01M PBS, pH 7.4, 0.05% BSA, 50% Glycerol, 0.05% Sodium azide.

Concentration 1 mg/ml

Purity >95% by SDS-PAGE.

**Clonality** Monoclonal

**Isotype** IqG

**Applications** FCM, IF, IHC, IP, WB

ATP-dependent DNA helicase VIII, hDH VIII, G3BP-1, G3BP1, Ras

Target GTPase-activating protein-binding protein 1, GAP SH3 domain-binding

protein 1

**Purification** Protein A/G purified from cell culture supernatant.

Endotoxin level Please contact with the lab for this information.

Accession Q13283



## Recombinant Proteins & Antibodies

Use a manual defrost freezer and avoid repeated freeze thaw cycles. Store

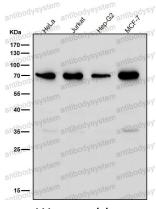
at 4 °C for frequent use. Store at -20 °C for twelve months from the date

of receipt.

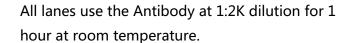
Note For research use only.

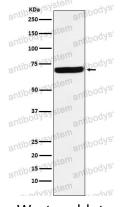
## Data Image

**Stability and Storage** 



Western blot





Western blot

Western blot analysis of G3BP expression in Hela cell lysate.