

Anti-HDGF Antibody (R1Y42)

Summary

Catalog No. RHE89302

Clone ID R1Y42

Host species Rabbit

Tested applications FCM: 1:20-1:100, IF: 1:50-1:200, IHC: 1:100-1:200, WB: 1:1000-1:2000

Species reactivity Human, Mouse

Form Liquid

Storage buffer 0.01M PBS, pH 7.4, 0.05% BSA, 50% Glycerol, 0.05% Sodium azide.

Concentration 1 mg/ml

Purity >95% by SDS-PAGE.

Clonality Monoclonal

Isotype IqG

Applications FCM, IF, IHC, WB

Target Hepatoma-derived growth factor, HMG-1L2, HMG1L2, High mobility

group protein 1-like 2, HDGF

Purification Protein A/G purified from cell culture supernatant.

Endotoxin level Please contact with the lab for this information.

Accession P51858

Use a manual defrost freezer and avoid repeated freeze thaw cycles. Store

Stability and Storage at 4 °C for frequent use. Store at -20 °C for twelve months from the date

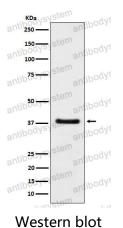
of receipt.



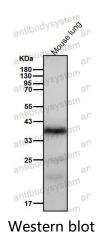
Note

For research use only.

Data Image



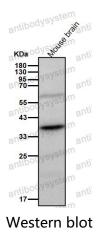
Western blot analysis of HDGF expression in A549 cell lysate.



All lanes use the Antibody at 1:2K dilution for 1 hour at room temperature.



Recombinant Proteins & Antibodies



All lanes use the Antibody at 1:2K dilution for 1 hour at room temperature.