

Anti-MGST1 Antibody (R1M76)

Summary

Catalog No. RHC82102

Clone ID R1M76

Host species Rabbit

Tested applications FCM: 1:20-1:100, IF: 1:50-1:200, IHC: 1:100-1:200, WB: 1:1000-1:2000

Species reactivity Human, Mouse, Rat

Form Liquid

Storage buffer 0.01M PBS, pH 7.4, 0.05% BSA, 50% Glycerol, 0.05% Sodium azide.

Concentration 1 mg/ml

Purity >95% by SDS-PAGE.

Clonality Monoclonal

Isotype IqG

Applications FCM, IF, IHC, WB

Target MGST, Microsomal GST-I, MGST1, Microsomal GST-1, GST12, Microsomal

glutathione S-transferase 1

Purification Protein A/G purified from cell culture supernatant.

Endotoxin level Please contact with the lab for this information.

Accession P10620

Use a manual defrost freezer and avoid repeated freeze thaw cycles. Store

Stability and Storage at 4 °C for frequent use. Store at -20 °C for twelve months from the date

order@antibodysystem.com

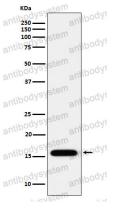
of receipt.



Note


For research use only.

Data Image




Western blot analysis of MGST1 expression in HepG2 cell lysate.

Western blot



All lanes use the Antibody at 1:2K dilution for 1 hour at room temperature.

Recombinant Proteins & Antibodies



All lanes use the Antibody at 1:2K dilution for 1 hour at room temperature.