

Anti-GPX1 Antibody (R1K90)

Summary

Catalog No. RHC23702

Clone ID R1K90

Host species Rabbit

Tested applications IP: 1:20-1:50, WB: 1:1000-1:2000

Species reactivity Human, Mouse, Rat

Form Liquid

Storage buffer 0.01M PBS, pH 7.4, 0.05% BSA, 50% Glycerol, 0.05% Sodium azide.

Concentration 1 mg/ml

Purity >95% by SDS-PAGE.

Clonality Monoclonal

Isotype IqG

Applications IP, WB

Target Cellular glutathione peroxidase, Glutathione peroxidase 1, GPx-1, GPX1,

GSHPx-1

Purification Protein A/G purified from cell culture supernatant.

Endotoxin level Please contact with the lab for this information.

Accession P07203

Use a manual defrost freezer and avoid repeated freeze thaw cycles. Store

Stability and Storage at 4 °C for frequent use. Store at -20 °C for twelve months from the date

of receipt.

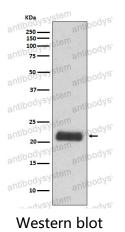


Recombinant Proteins & Antibodies

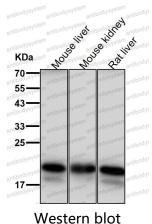
Note

For research use only.

Data Image



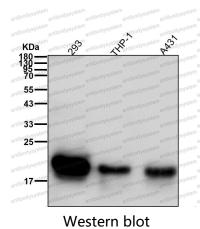
Western blot analysis of GPX1 expression in 293T cell lysate.



All lanes use the Antibody at 1:1K dilution for 1 hour at room temperature.



Recombinant Proteins & Antibodies



All lanes use the Antibody at 1:1K dilution for 1 hour at room temperature.