

# Anti-ACSL4 Antibody (R1E61)

## **Summary**

Catalog No. RHA92302

Clone ID R1E61

Host species Rabbit

Tested applications FCM: 1:20-1:100, IF: 1:50-1:200, IHC: 1:100-1:200, IP: 1:20-1:50, WB: 1:1000-

1:2000

Species reactivity Human, Mouse, Rat

Form Liquid

Storage buffer 0.01M PBS, pH 7.4, 0.05% BSA, 50% Glycerol, 0.05% Sodium azide.

Concentration 1 mg/ml

Purity >95% by SDS-PAGE.

**Clonality** Monoclonal

**Isotype** IqG

**Applications** FCM, IF, IHC, IP, WB

Target ACS4, ACSL4, Long-chain-fatty-acid--CoA ligase 4, LACS 4, Arachidonate--

CoA ligase, FACL4, Long-chain acyl-CoA synthetase 4, LACS4

**Purification** Protein A/G purified from cell culture supernatant.

Endotoxin level Please contact with the lab for this information.

Accession O60488



#### Recombinant Proteins & Antibodies

Use a manual defrost freezer and avoid repeated freeze thaw cycles. Store

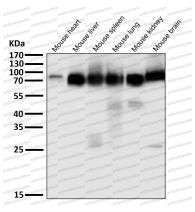
at 4 °C for frequent use. Store at -20 °C for twelve months from the date

of receipt.

Note For research use only.


## Data Image

**Stability and Storage** 




All lanes use the Antibody at 1:2K dilution for 1 hour at room temperature.





All lanes use the Antibody at 1:2K dilution for 1 hour at room temperature.

### Recombinant Proteins & Antibodies



All lanes use the Antibody at 1:2K dilution for 1 hour at room temperature.