

Anti-Human EIF4E Polyclonal Antibody

Summary

Catalog No.	PHC20901
Host species	Rabbit
Tested applications	ELISA: 1:4000-1:8000, IHC: 1:50-1:100, WB: 1:1000-1:4000
Species reactivity	Human
Immunogen	E. coli - derived recombinant Human EIF4E (Asn30-Val217).
Form	Liquid
Storage buffer	0.01M PBS, pH 7.4, 50% Glycerol, 0.05% Proclin 300.
Clonality	Polyclonal
Isotype	IgG
Applications	ELISA, IHC, WB
Target	Eukaryotic translation initiation factor 4E, EIF4F, mRNA cap-binding protein, eIF4E, eIF-4E, eIF-4F 25 kDa subunit, EIF4EL1, EIF4E
Purification	Purified by antigen affinity column.
Accession	P06730
Stability and Storage	Use a manual defrost freezer and avoid repeated freeze thaw cycles. Store at 2 to 8°C for frequent use. Store at -20 to -80°C for twelve months from the date of receipt.
Note	For research use only.

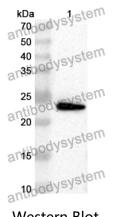
Data Image



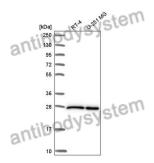
For research use only

AntibodySystem

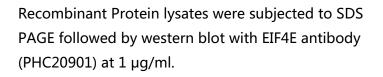
Recombinant Proteins & Antibodies



Western Blot



Western Blot



Lane 1: Recombinant protein

Second Ab: Goat Anti-Rabbit IgG H&L Polyclonal antibody, HRP (PTB96431) at 0.1 µg/mL.

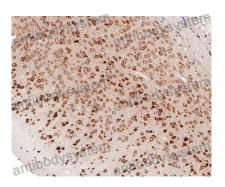
Predict MW: 24 kDa Observed MW: 24 kDa

Various lysates were subjected to SDS PAGE followed by western blot with EIF4E antibody (PHC20901) at 1 µg/ml.

Lane 1: RT-4 Lane 2: U-251 MG

Second Ab: Goat Anti-Rabbit IgG H&L Polyclonal antibody, HRP (PTB96431) at 0.1 µg/mL.

Predict MW: 28 kDa Observed MW: 28 kDa



Immunohistochemical

Immunohistochemical analysis of mouse brain stained for EIF4E with PHC20901.

 \square

